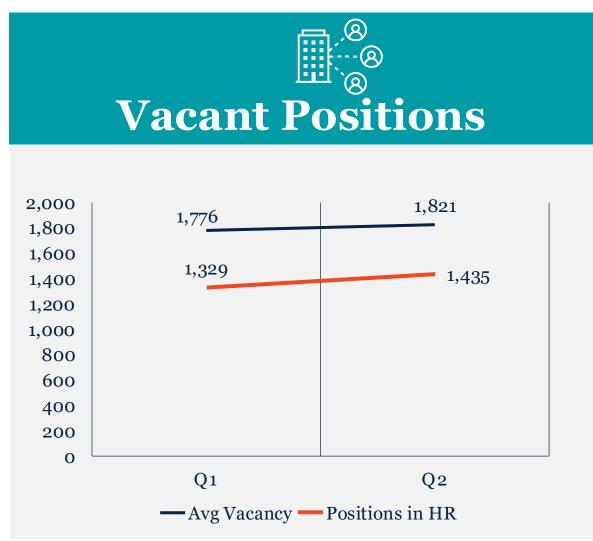
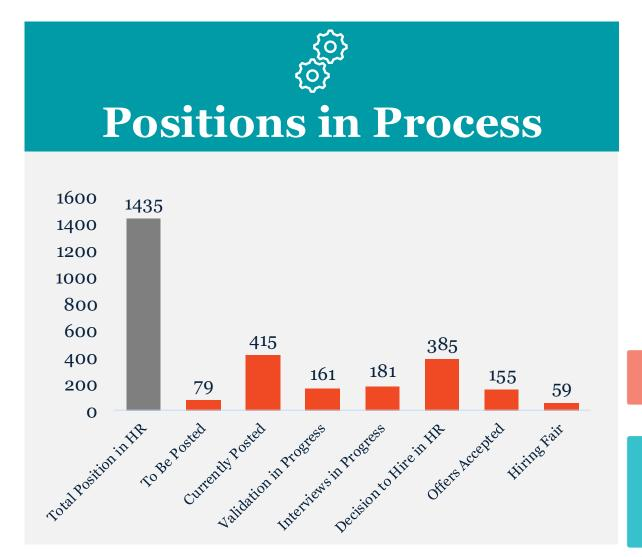


## FY 2024 Metrics



#### CCH HR Activity Report - Vacant Positions in HR







## FY24 CCH HR Activity Report



**Filled Positions** 

**589** 

**Total Filled Positions YTD** 

**68%** Offer Acceptance Ratio



**External Filled Velocity** 

368

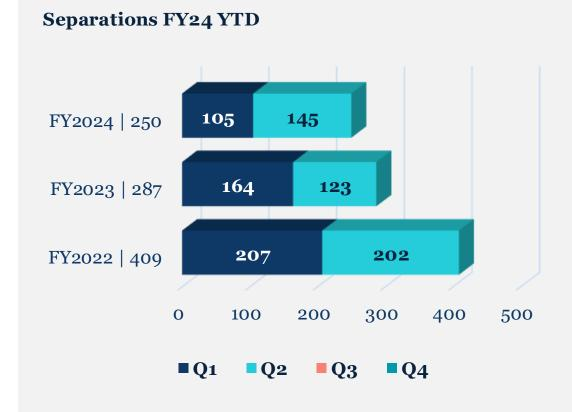
**Total External Filled Positions** 

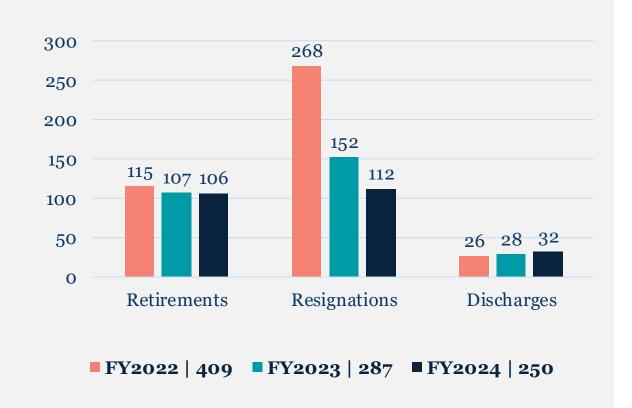
**+118** Net Gain

FY23 YTD +115

## FY24 CCH HR Activity Report

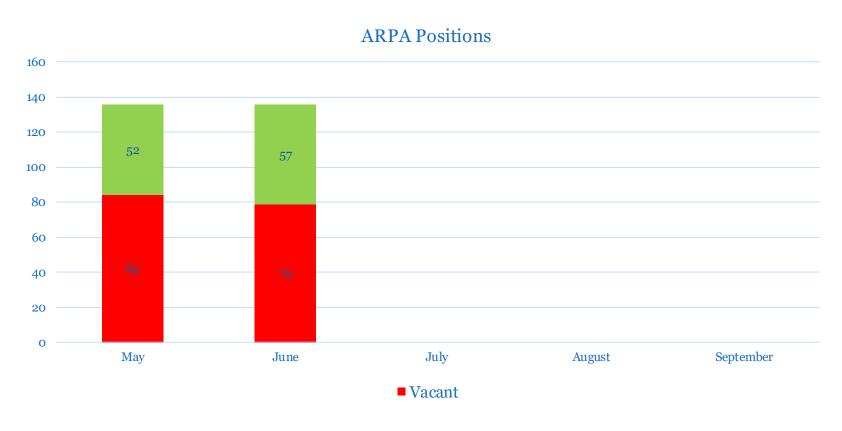
## Separations – Year to Date and Year Over Year





### **ARPA** Positions

#### Monthly Update





# HR Optimization HR Nurse Recruitment



## Accelerated Nursing Hiring

Timeframe: 8/7/2023 - 05/31/2024

Accelerated Nursing Hiring

Current as of 06/18/2024



**57%**Acceptance Rate

**40%**Decline Rate



## Hiring Fair Success

FY 2024 Timeframe: 12/1/2023 - 05/31/2024





## Q8A

